



SURFACE MOUNT SWITCHING DIODE ARRAY

BAW56DW

Features

- Fast Switching Speed
- Ultra-Small Surface Mount Package
- For General Purpose Switching Applications
- High Conductance
- Two "BAW56" Circuits In One Package
- Lead Free/RoHS Compliant (Note 3)
- Qualified to AEC-Q101 Standards for High Reliability
- "Green" Device (Notes 4 and 5)

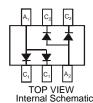


TOP VIEW

Mechanical Data

- Case: SOT-363
- Case Material: Molded Plastic. UL Flammability Classification Rating 94V-0
- Moisture Sensitivity: Level 1 per J-STD-020D
- Terminals: Solderable per MIL-STD-202, Method 208
- Lead Free Plating (Matte Tin Finish annealed over Alloy 42 leadframe). Please see Ordering Information: Note 6, Page 2
- Polarity: See Diagram
- Marking Information: See Page 2
- Weight: 0.006 grams (approximate)

SOT-363



Maximum Ratings $@T_A = 25^{\circ}C$ unless otherwise specified

Characteristic		Symbol	Value	Unit		
Non-Repetitive Peak Reverse Voltage		V _{RM}	100	V		
Peak Repetitive Reverse Voltage Working Peak Reverse Voltage DC Blocking Voltage		V _{RRM} V _{RWM} V _R	75	V		
RMS Reverse Voltage		V _{R(RMS)}	53	V		
Forward Continuous Current	(Note 1)	I _{FM}	300	mA		
Average Rectified Output Current	(Note 1)	lo	150	mA		
Non-Repetitive Peak Forward Surge Current	@ t = 1.0µs @ t = 1.0s	I _{FSM}	2.0 1.0	А		

Thermal Characteristics

Characteristic		Symbol	Value	Unit	
Power Dissipation	(Note 1)	PD	200	mW	
Thermal Resistance Junction to Ambient Air	(Note 1)	$R_{ ext{ heta}JA}$	625	°C/W	
Operating and Storage Temperature Range		T_J , T_STG	-65 to +150	°C	

Electrical Characteristics @T_A = 25°C unless otherwise specified

Characteristic			Min	Max	Max Unit Test Con	
Reverse Breakdown Voltage	(Note 2)	V _{(BR)R}	75		V	I _R = 2.5μA
Forward Voltage		VF	—	0.715 0.855 1.0 1.25	V	$I_{F} = 1.0mA$ $I_{F} = 10mA$ $I_{F} = 50mA$ $I_{F} = 150mA$
Reverse Current	(Note 2)	I _R	_	2.5 50 30 25	μΑ μΑ	$V_R = 75V$ $V_R = 75V$, $T_J = 150^{\circ}C$ $V_R = 25V$, $T_J = 150^{\circ}C$ $V_R = 20V$
Total Capacitance		CT	_	2.0	pF	V _R = 0, f = 1.0MHz
Reverse Recovery Time		t _{rr}	_	4.0		I _F = I _R = 10mA, I _{rr} = 0.1 x I _R , R _L = 100Ω

Notes: 1. Device mounted on FR-4 PC board with recommended pad layout, which can be found on our website at

http://www.diodes.com/datasheets/ap02001.pdf.

2. Short duration pulse test used to minimize self-heating effect.

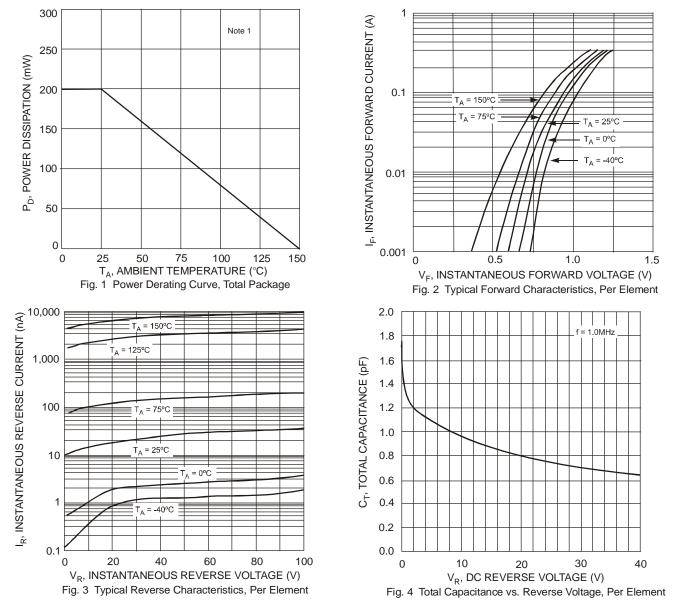
3. No purposefully added lead.

4. Diodes Inc.'s "Green" policy can be found on our website at http://www.diodes.com/products/lead_free/index.php.

5. Product manufactured with Date Code UO (week 40, 2007) and newer are built with Green Molding Compound. Product manufactured prior to Date Code UO are built with Non-Green Molding Compound and may contain Halogens or Sb2O3 Fire Retardants.



BAW56DW

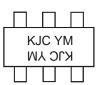


Ordering Information (Note 6)

Part Number	Case	Packaging					
BAW56DW-7-F	SOT-363	3000/Tape & Reel					

Notes: 6. For packaging details, go to our website at http://www.diodes.com/datasheets/ap02007.pdf.

Marking Information

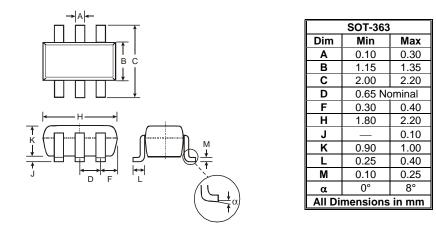


KJC = Product Type Marking CodeYM = Date Code MarkingY = Year ex: N = 2002M = Month ex: 9 = September

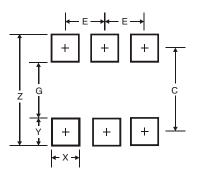
Date Code Key													
Year	2000	2001	2002	2003	2004	2005	2006	200	7 200	8 2009	2010	2011	2012
Code	L	М	Ν	Р	R	S	Т	U	V	W	Х	Y	Z
Month	Jan	Feb	Mar	Apr	· Ma	y J	un	Jul	Aug	Sep	Oct	Nov	Dec
Code	1	2	3	4	5		6	7	8	9	0	Ν	D



Package Outline Dimensions



Suggested Pad Layout



Dimensions	Value (in mm)
Z	2.5
G	1.3
Х	0.42
Y	0.6
С	1.9
E	0.65

IMPORTANT NOTICE

Diodes Incorporated and its subsidiaries reserve the right to make modifications, enhancements, improvements, corrections or other changes without further notice to any product herein. Diodes Incorporated does not assume any liability arising out of the application or use of any product described herein; neither does it convey any license under its patent rights, nor the rights of others. The user of products in such applications shall assume all risks of such use and will agree to hold Diodes Incorporated and all the companies whose products are represented on our website, harmless against all damages.

LIFE SUPPORT

Diodes Incorporated products are not authorized for use as critical components in life support devices or systems without the expressed written approval of the President of Diodes Incorporated.